

## Ausbil Global Resources Fund

Monthly performance update

December 2023

Ausbil Investment Management Limited ABN 26 076 316 473 AFSL 229722 Level 27 225 George Street Sydney NSW 2000 GPO Box 2525 Sydney NSW 2001 Phone 61 2 9259 0200

'While uncertainty remains on the shortterm outlook, the medium to long-term outlook remains positive, driven by tight supply-demand dynamics'

## **Performance Review**

Fund performance for the month of December 2023 was -3.73% (net of fees), underperforming the Fund's Bloomberg AusBond Bank Bill Index benchmark. Global equity and commodity market indices were mixed during the period as concern around the economic outlook in both China and the west continued. Stimulus measures in China remain piecemeal and underwhelming to date with the west continuing to underperform expectations. Further geopolitical unrest has reared its head in the Middle East between Gaza and Israel, which has added to commodity instability.

Key contributors for the month came from our long positions in Copper (primarily 29Metals, Sandfire Resources and Freeport-McMoRan). Key detractors for the period came from exposures to Nickel, Lead and Zinc (primarily in Panoramic Resources), Battery Materials (primarily from Critical Elements Lithium, Green Technology Metals and Wildcat Resources), and from our short positions in Iron Ore.

Commodity prices were mixed over the month of December. Base Metals were mostly stronger, Aluminium up 8.8%, Zinc up 7.0% and Copper up 0.9%, while Nickel was down 0.4%. Precious metals were mixed. Silver dropped 5.8% while Gold rose by 1.3%. Bulk commodity moves saw Thermal Coal up an additional 10.8% and Iron Ore rising 6.9%, but Metallurgical Coal was down 0.6%. Oil prices continued to unwind, with WTI down 5.7% and Brent down 4.4%.

#### **Outlook**

The backdrop for commodities, while volatile, continues to improve. From a fundamental perspective, the building blocks for a recovery in China are being put in place, with stimulus increasing and starting to have an impact on the economic outlook, while western economies remain stronger than suggested by market expectations. While uncertainty remains on the short-term outlook, the medium to long-term outlook remains positive, driven by tight supply-demand dynamics, with the ongoing lack of investment in new supply, combined with additional demand from infrastructure and decarbonisation spend.

## **Strategy**

The December quarter was negatively impacted by a number of our battery materials positions on what we see as a temporary fall in underlying commodity pricing. Within the battery materials sector, we have seen significant destocking, which needs to reverse and should support pricing in the near term. Supply cuts are already occurring, with producers withholding production which should tighten the market in the near term. Energy markets remain tight, and events in the Middle East have heightened supply concerns. We continue to see strong demand for underlying commodities and remain constructive on medium-term pricing.

## Returns as at 31 December 2023

Period	Fund %	Bench- mark <sup>1</sup> %	Out/Under Performance %
	Net		Net
1 month	-3.73	0.37	-4.10
3 months	-14.39	1.06	-15.45
6 months	-26.52	2.15	-28.67
1 year	-42.28	3.89	-46.17
2 years pa	-35.05	2.56	-37.61
3 years pa	-12.83	1.71	-14.54
4 years pa	-2.74	1.37	-4.11
5 years pa	0.59	1.40	-0.81
Since inception pa Date: 31 May 2018	-1.19	1.46	-2.65

## **Market Exposure**

Exposure (month end)	%
Long	108.50
Short	-41.02
Net	67.49
Gross	149.52

## **Largest 5 Long Positions by Company**

Company	%
1. Nevada Copper	8.9
2. 29Metals	7.5
3. Lynas Rare Earths	7.3
4. Neo Performance Materials	6.7
5. Boss Energy	6.3

### **Largest 5 Short Positions by Sector**

Sector		%
Company 1	Iron Ore Mining	-4.8
Company 2	Gold Mining	-4.4
Company 3	Coal & Uranium	-4.0
Company 4	Diversifieds	-3.8
Company 5	Coal & Uranium	-3.6

## **Regional Exposure**

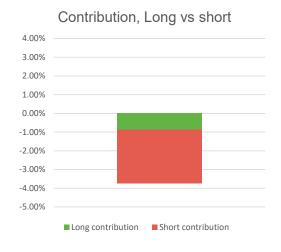
Region	Long %	Short %	Gross %	Net %
Australia	56	-28	84	28
Canada/US	53	-13	65	40
Europe	0	-1	1	-1
Other	0	0	0	0
Total	109	-41	150	68

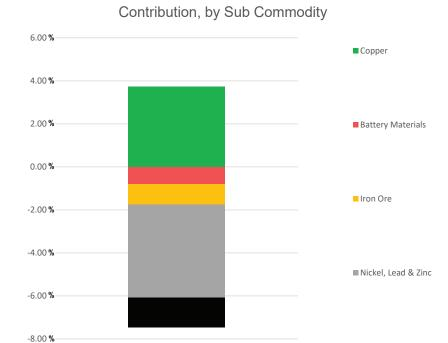
1. The benchmark is the Bloomberg AusBond Bank Bill Index.



Subscribe to our monthly updates here

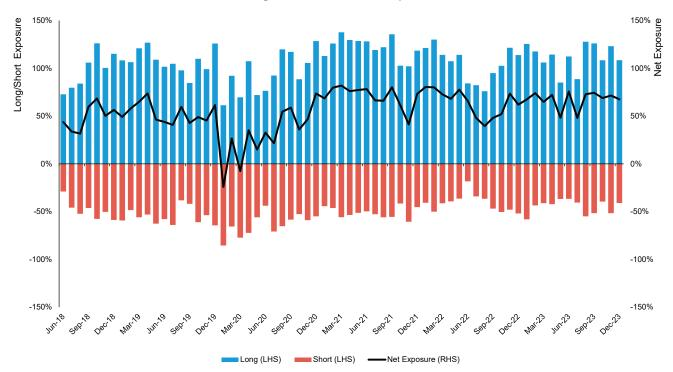
# Contribution of Alpha - Net of fees (Month of December)





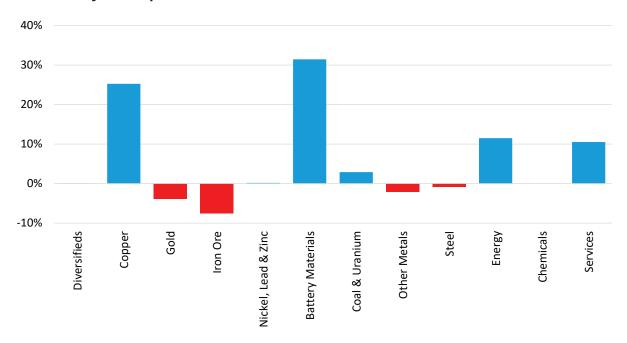
Other

## Ausbil Global Resources Fund - Long, Short and Net Exposures



-10.00%

## **Commodity Net Exposure**



Ausbil Investment Management Limited Level 27 225 George Street Sydney NSW 2000 Australia Toll Free 1800 287 245

Unless otherwise specified, any information contained in this publication is current as at the date of this report and is prepared by Ausbil Investment Management Limited (ABN 26 076 316 473 AFSL 229722) (Ausbil). Ausbil is the issuer of the Ausbil Global Resources Fund (ARSN 623 619 590) (Fund). This report contains general information only and the information provided is factual only and does not constitute financial product advice. It does not take account of your individual objectives, financial situation or needs. Before acting on it, you should seek independent financial and tax advice about its appropriateness to your objectives, financial situation and needs. Securities and sectors mentioned in this monthly report are presented to illustrate companies and sectors in which the Fund has invested and should not be considered a recommendation to purchase, sell or hold any particular security. Holdings are subject to change daily. The value of an investment and the income from it can fall as well as rise and you may not get back the amount originally invested. Past performance is not a reliable indicator of future performance. Unless otherwise stated, performance figures are calculated net of fees and assume distributions are reinvested. Due to rounding the figures in the holdings, breakdowns may not add up to 100%. No guarantee or warranty is made as to the accuracy, adequacy or reliability of any statements, estimates, opinions or other information contained herein (any of which may change without notice) and should not be relied upon as a representation express or implied as to any future or current matter. You should consider the Product Disclosure Statement which is available at **www.ausbil.com.au** and the target market determination which is available at **https://www.ausbil.com.au/invest-with-us/design-and-distribution-obligations/fund-tmds** before acquiring or investing in the fund.



